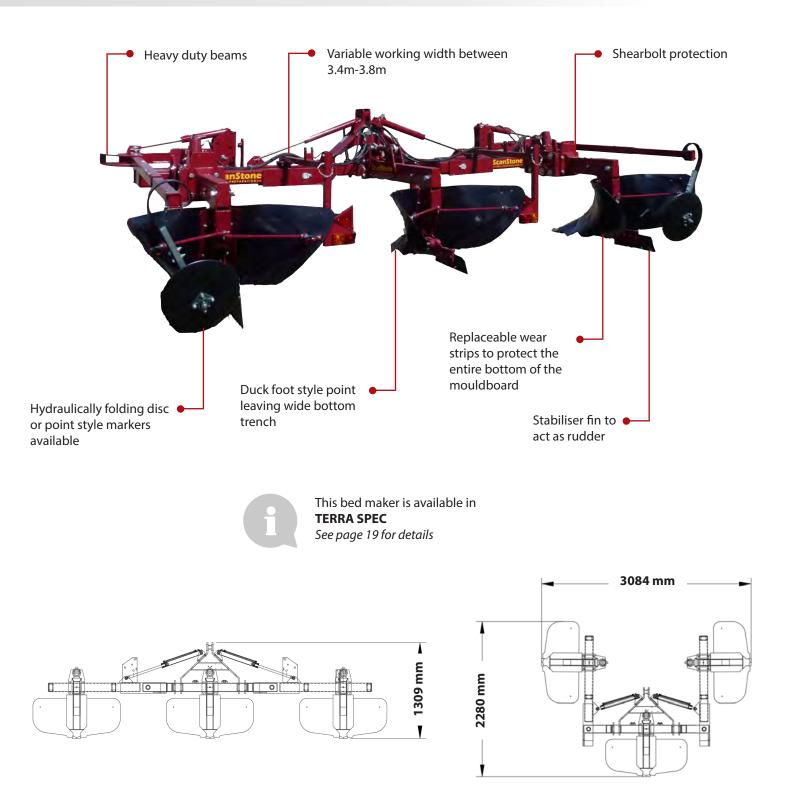
3 BODY SHEARBOLT FIXED / FOLDING BED MAKER

ABOUT

The ScanStone bed maker range adopts the classic ScanStone style body and ploughs, leaving a wide bottom trench for the stones and clods to lie in as it pulls through the ground.

The 3 body bed maker comes with both a folding frame or a fixed frame and is compatible with the ScanStone 3.6m bed tiller.

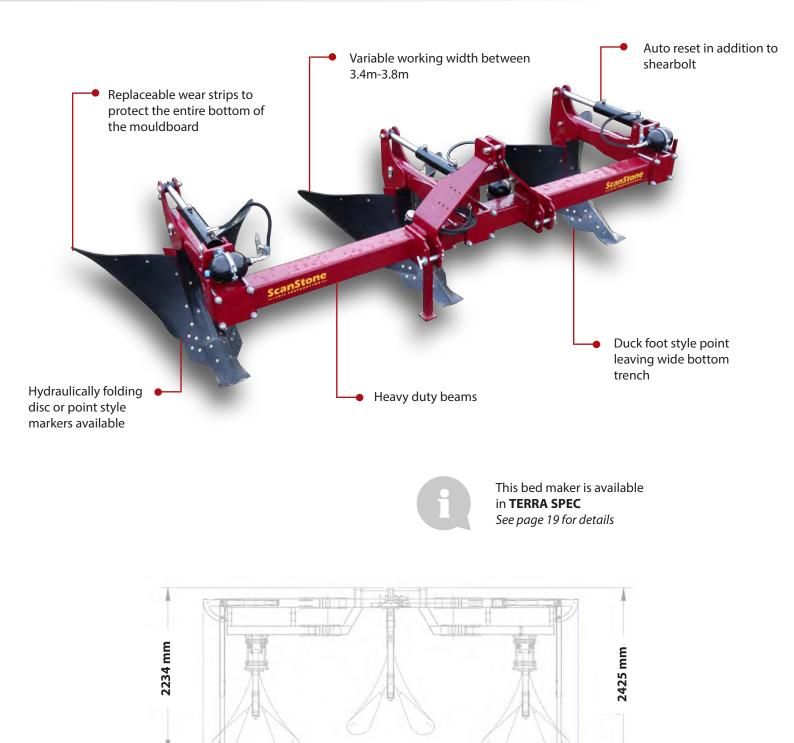


3 BODY AUTO RESET FIXED BED MAKER

ABOUT

The ScanStone bed maker range adopts the classic Reekie style body and ploughs, leaving a wide bottom trench for the stones and clods to lie in as it pulls through the ground.

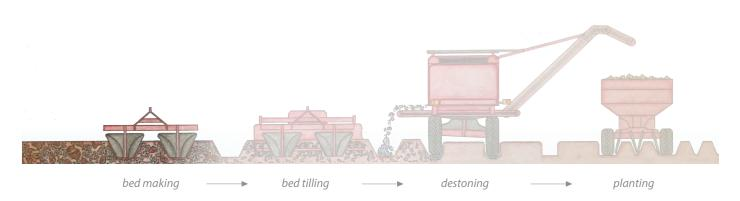
The 3 body bed maker comes in both a folding frame or a fixed frame and is compatible with the ScanStone 3.6m bed tiller.



BED MAKING

THE PROCESS

The bed maker is designed to go into pre-cultivated ground, both to create beds for destoning and aeriating the soil. It is key for the bed maker to get as much soil as possible out of the trench and into the bed. This gives the destoner the maximum potential.



THE CONFIGURATIONS

ScanStone bed makers are available in 2-body, 3-body or 4-body configurations. The 4-body is available in either a heavy-duty or superlight version. Bed makers can be equipped with ScanStone-style mouldboards, or Chateau-style ploughs (which create a steeper, wider bed). The standard ScanStone-style mouldboards are available with a shearbolt, auto-reset or dual action protection, depending on soil conditions and stone content.

The Chateau-style ploughs are available with shearbolt or auto-reset protection. This plough is used in lighter soil conditions where it is achievable to get a castellated bed for an even intake into the destoner. The chateau-style ploughs maintain the classic ScanStone wide bottom trench, which also eliminates to a degree the need to constantly guide the destoner tractor.

AR+ MODELS

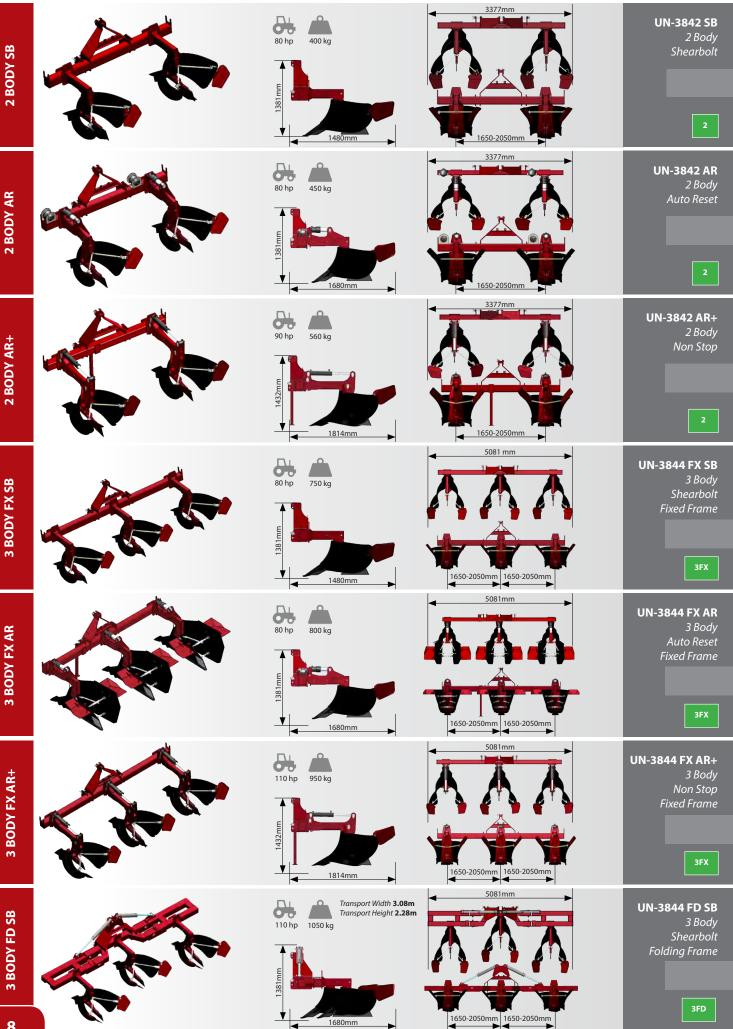
The ScanStone AR+ models negate the need for additional shearbolt protection. This auto reset system has a double pivot point allowing the beam to pivot and also the body to pivot as the plough strikes a stone or tree root. There is enough stroke in the hydraulic cylinder for the plough to reset in both instances and enough pressure in the accumulator for the plough to reset back to the preset depth.



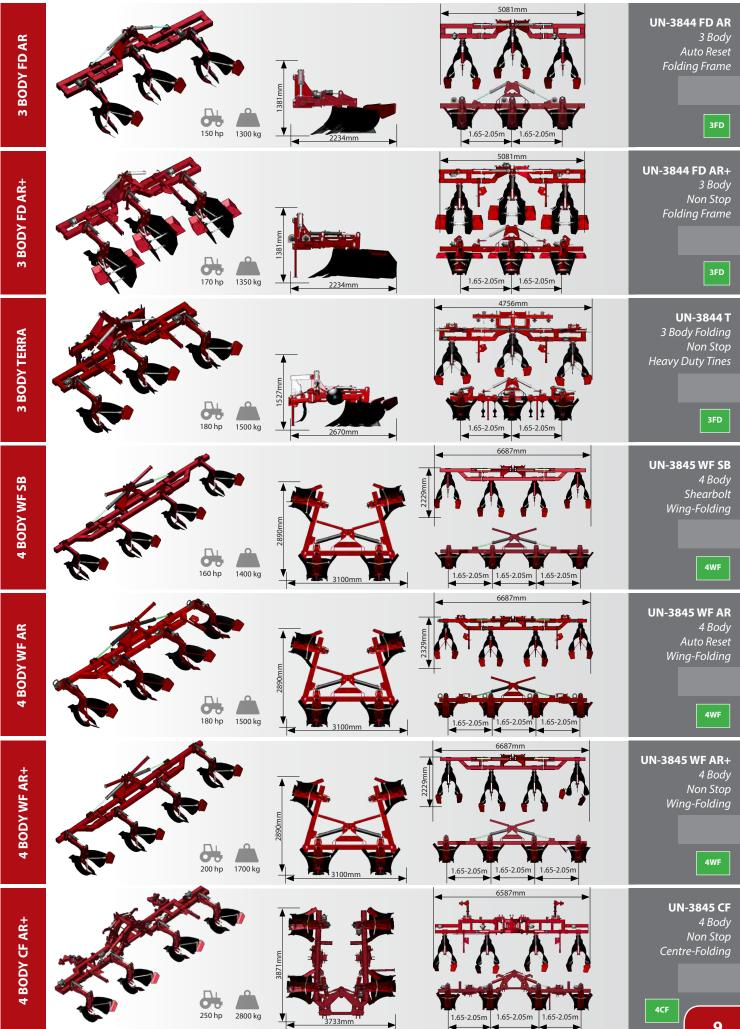
BED MAKERS THE CONFIGURATIONS 2 BODY **3 BODY 4 BODY 3 BODY SHEARBOLT** 4 BODY SUPER SHEARBOLT 2 BODY SHEARBOLT PAGE fixed PAGE 21 PAGE 5 **BED TILLERS** 1 **CHATEAU-STYLE** available **CHATEAU-STYLE** *available* SHEARBOLT **TILLER** compatible **TILLER** compatible **TILLER** compatible **3 BODY SHEARBOLT** folding PAGE CHATEAU-STYLE available **TILLER** compatible **TERRA-SPEC** available DESTONERS **3 BODY** AUTO RESET 4 BODY SUPER AUTO RESET 2 BODY AUTO RESET PAGE fixed PAGE 21 PAGE 7 TOPPERS **CHATEAU-STYLE** available CHATEAU-STYLE available 3 **AUTO RESET** TILLER compatible TILLER compatible **TILLER** compatible **3 BODY** AUTO RESET folding PAGE CHATEAU-STYLE available WINDROWERS <mark>1</mark>5 **TILLER** compatible TERRA-SPEC available 2 BODY AR+ 3 BODY AR+ 4 BODY HD AR+ HARVESTERS PAGE 17 PAGE 23 folding PAGE 9 **CHATEAU-STYLE** available **CHATEAU-STYLE** available **TERRA-SPEC** available **CHATEAU-STYLE** available AR + 4


MODELS & DATA TABLE

GALLERY 1 - 4



ScanStone POTATO SYSTEMS





NUMBER OF PLOUGHS

The ScanStone bed former range consists of 2 plough, 3 plough and 4 plough models. The ploughs are adjustable from 1.65-2.05m. The number of ploughs depends on the amount of horsepower available, and the area desired to achieve in one pass.

- UN-3842 2 Ploughs
- UN-3844 3 Ploughs
- UN-3845 4 Ploughs



FRAME TYPE

ScanStone bed formers are available with fixed or folding frames.

- FX Fixed
- FD Folding
- WF Wing-Folding
- **CF** Centre-Folding



PLOUGH PROTECTION

Depending on soil conditions and stone content, the ScanStone bed formers can be equipped with shearbolt, auto reset or auto reset plus (non-stop) protection systems. The auto reset version uses hydraulic rams when large stones are encountered, but additionally has a shearbolt system which protects the body when immovable objects are hit.

- SB Shearbolt
- **AR** Auto Reset

•

AR+ Auto Reset Plus (Non-Stop)

2 BODY		
UN-3842 SB	2 Body Shearbolt	
UN-3842 AR	2 Body Auto Reset	
UN-3842 AR+	2 Body AR+ (Non-Stop)	
3 BODY Fixed		
UN-3844 FX SB	3 Body Fixed Shearbolt	
UN-3844 FX AR	3 Body Fixed Auto Reset	
UN-3844 FX AR+	3 Body Fixed AR+ (Non-Stop)	
3 BODY Folding		
UN-3844 FD SB	3 Body Folding Shearbolt	
UN-3844 FD AR	3 Body Folding Auto Reset	
UN-3844 FD AR+	3 Body Folding AR+ (Non-Stop)	
UN-3844 TERRA	3 Body Folding AR+ Terra	
4 BODY Wing-Foldi	ng	
UN-3845 WF SB	4 Body Wing-Folding Shearbolt	
UN-3845 WF AR	4 Body Wing-Folding Auto Reset	
UN-3845 WF AR+	4 Body Wing-Folding AR+ (Non-Stop)	
4 BODY Centre-Fold	ling	
UN-3845 CF AR+	4 Body Centre-Folding AR+ (Non-Stop)	



OPTION

TRACK WIDTH SETTING

Distance between centre to centre of plough.



- **SET-001** 1.50 m
- **SET-002** 1.60 m **SET-003** 1.65 m
- SET-004 1.70 m
- **SET-005** 1.80 m Default
- SET-006 1.85 m
- SET-007 2.00 m

KIT-1100

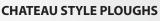
to dry.



Standard

3 3T 4WF 4CF

2. TRACK WIDTH



CLASSIC STYLE PLOUGHS

Different shape of body to leave a steeper trench. See page 24 for details.

- KIT-1109 SB/AR (Per plough)
- **KIT-1116** AR+ (Per plough)




DISC-STYLE HYDRAULIC MARKER KIT

Disc-style markers leave an accurate scribe in the soil giving the operator a useful guide on his return journey up the field, when not using GPS.

Leave a wide bottom trench for the stones and clods to lie in. Leaves a bed that is quicker


- KIT-1084 2 & 4 Body (Pair)
- **KIT-1080** *3 Body* (Pair)



POINT-STYLE HYDRAULIC MARKER KIT

Point-style markers are a less expensive option and virtually maintenance-free. Mainly used to assist the operator should be GPS fail.

• KIT-1081 (Pair)





HYDRAULICALLY EXTENDABLE MARKER KIT

In conditions where GPS coverage may be limited, the hydraulic extendable markers provide centre marking while operating the ScanStone 4 body bed former with 4 ploughs down. Comes with a choice of disc or point.

• BOM-0337 (Pair)





STABILISER FINS

Stabiliser fins act as as rudder to the plough to improve stability during work. Fins are not compatible with Chateau ploughs.

• **KIT-1102** (Each)

Option
2 3 3T 4WF 4CF

4. GUIDANCE

	 MANUAL DEPTH WHEEL KIT To act as a depth guide and keep the ploughs from digging in too deep. KIT-1127 15" KIT-1122 18"
Contraction of the second seco	 HYDRAULIC DEPTH WHEEL KIT To act as a depth guide and keep the ploughs from digging in too deep. BOM-1128 15" BOM-1123 18" (in lieu)
	PARALLEL LINKAGE KIT For keeping the ploughs level when working in half depths. • BOM-0315 Option 2 3 3T 4WF 4CF
	LARGE TAIL PIECES Attached at the top of the mouldboard, the tail pieces keep the side wall of the bed in position in deeper and heavier conditions. Not compatible with Chateau ploughs. • BOM-0371 Pair 2 3 3T 4WF 4CF
	EASY DUTY CULTIVATOR TINE To break up the soil before the ploughs engage. • KIT-1114 Each 2 3 3T 4WF 4CF
	HEAVY DUTY CULTIVATOR TINE To break up the soil before the ploughs engage. Option KIT-1130 Each 2 3 3T 4WF
JJ JJ	CULTIVATOR TINE TOOLBAR This removable toolbar is made up of four spring-loaded tines, which are situated forward of the ridging ploughs, allowing the soil to flow through the system more effectively. • BOM-0318 Each Option / Standard 2 3 3T 4WF 4CF

ScanStone

OPTION

6. CULTIVATION

5. DEPTH CONTROL

TOOL BOX

Useful for storing tools, spare parts and other maintenance essentials.

BOM-0319





UNIQUE PARTS LIST

Each individual bed former comes as standard with a unique parts manual which features the exact specifications and equipment which is mounted on the machine before it leaves the factory. Customers are able to quote their serial number to their parts provider, to ensure that the correct parts are ordered. Not only does this speed up the ordering process, but avoids mistakes.





USER MANUAL / MACHINE STICKERS

The country of use kit consists of a hard-copy of the user manual and machine stickers in the country's spoken language.

- English (Standard)
- French

